

Major Road: ARBUTUS ROAD

Minor Road: TELEGRAPH BAY ROAD

Municipality: District of Saanich

File Name: Arbutus Road And Telegraph Bay Road - February 2023.xlsx

Location #: TIN000242 **Count ID:** 2023006

Date: February 28, 2023

Day-of-week: Tuesday

Intersection Type: 4-leg Signalized: No

Weather: Rain in morning, Partly cloudy, 5°

Vehicle Classification: Car, Trucks, Pedestrian, Bikes

Time of Day	Start	End	Duration
AM	07:30	09:30	02:00
MD	-	-	-
PM	14:00	18:00	04:00
Total	07:30	18:00	06:00

Notes

Comments

Arbutus Road And Telegraph Bay Road - Februa... - TMC

Tue Feb 28, 2023

Full Length (7:30 AM-9:30 AM, 2 PM-6 PM) All Classes (Motorcycles, Lights, Single-Unit Trucks, Articulated Trucks, Buses, Pedestrians, Bicycles on Road,

Bicycles on Crosswalk)

All Movements

ID: 1045634, Location: 48.460679, -123.284941, Site Code:

TIN000242



McElhanney

Provided by: McElhanney Kamloops 710 Laval Crescent, Kamloops, BC, V2C5P3, CA

Leg Direction	Arbutus						Telegra Westbo	-	Rd			Arbutu Northb						Telegra _l Eastbou		Rd				
Time	R	Т	L	U	App I	Ped*	R	T	L U	Арр	Ped*	R	T	L	U	Арр	Ped*	R	T	L	U	App P	ed*	Int
2023-02-28 7:30AM	2	3	0	0	5	3	1	0	0 0	1	3	0	1	5	0	6	2	0	0	2	0	2	0	14
7:45AM	2	3	2	0	7	4	0	3	0 0	3	1	0	0	11	0	11	1	2	1	1	0	4	0	25
Hourly Total	4	6	2	0	12	7	1	3	0 0	4	4	0	1	16	0	17	3	2	1	3	0	6	0	39
8:00AM	3	3	0	0	6	0	0	10	0 0	10	0	0	1	2	0	3	0	1	3	6	0	10	0	29
8:15AM	5	1	0	0	6	1	1	4	0 0	5	0	0	7	3	0	10	1	2	2	10	0	14	2	35
8:30AM	4	4	3	0	11	3	3	3	1 0	7	0	0	7	4	0	11	0	5	7	7	0	19	0	48
8:45AM	4	2	1	0	7	1	3	3	0 0	6	0	0	1	6	0	7	0	4	3	10	0	17	0	37
Hourly Total	16	10	4	0	30	5	7	20	1 0	28	0	0	16	15	0	31	1	12	15	33	0	60	2	149
9:00AM	5	4	1	0	10	0	2	1	0 0	3	0	0	2	5	0	7	0	5	3	4	0	12	0	32
9:15AM	5	0	0	0	5	0	2	1	0 0	3	0	0	2	5	0	7	0	5	2	3	0	10	0	25
Hourly Total	10	4	1	0	15	0	4	2	0 0	6	0	0	4	10	0	14	0	10	5	7	0	22	0	57
2:00PM	6	4	3	0	13	2	0	11	0 0	11	0	1	8	8	0	17	1	9	8	9	0	26	0	67
2:15PM	11	1	2	0	14	0	1	1	1 0	3	0	0	4	7	0	11	0	7	6	11	0	24	0	52
2:30PM	4	1	1	0	6	3	1	7	3 0	11	2	1	4	9	0	14	1	10	6	12	0	28	0	59
2:45PM	9	1	2	0	12	4	1	8	0 0	9	1	1	3	10	0	14	0	15	4	12	0	31	0	66
Hourly Total	30	7	8	0	45	9	3	27	4 0	34	3	3	19	34	0	56	2	41	24	44	0	109	0	244
3:00PM	9	0	0	0	9	6	1	6	0 0	7	3	0	3	7	0	10	0	6	4	17	0	27	0	53
3:15PM	9	7	2	0	18	5	4	3	0 0	7	4	1	3	5	0	9	2	11	1	14	0	26	0	60
3:30PM	13	2	2	0	17	4	2	2	0 0	4	3	1	2	7	0	10	1	8	10	13	0	31	0	62
3:45PM	12	1	0	0	13	1	2	7	0 0	9	1	1	4	3	0	8	0	7	11	13	0	31	0	61
Hourly Total	43	10	4	0	57	16	9	18	0 0	27	11	3	12	22	0	37	3	32	26	57	0	115	0	236
4:00PM	9	3	3	0	15	1	1	5	0 0	6	0	0	2	8	0	10	2	14	6	9	0	29	1	60
4:15PM	11	1	0	0	12	7	0	4	0 0	4	1	0	2	8	0	10	5	6	4	17	0	27	0	53
4:30PM	15	4	2	0	21	6	3	4	1 0	8	4	1	2	7	0	10	4	8	8	11	0	27	2	66
4:45PM	9	2	1	0	12	4	0	7	0 0	7	2	0	2	7	0	9	1	8	6	8	0	22	1	50
Hourly Total	44	10	6	0	60	18	4	20	1 0	25	7	1	8	30	0	39	12	36	24	45	0	105	4	229
5:00PM	8	1	2	0	11	5	1	2	0 0	3	4	0	6	7	0	13	1	11	2	10	0	23	0	50
5:15PM	12	5	1	0	18	6	2	3	0 0	5	1	1	1	6	0	8	0	11	1	8	0	20	0	51
5:30PM	5	1	0	0	6	4	2	3	0 0	5	1	0	5	6	0	11	1	8	4	13	0	25	0	47
5:45PM	5	0	2	0	7	3	3	3	0 0	6	0	0	4	2	0	6	2	3	5	6	0	14	1	33
Hourly Total	30	7	5	0	42	18	8	11	0 0	19	6	1	16	21	0	38	4	33	12	37	0	82	1	181
Total	177	54	30	0	261	73	36	101	6 0	143	31	8	76	148	0	232	25	166	107	226	0	499	7	1135
% Approach	67.8%	20.7%	11.5% 0)%	-	-	25.2%	70.6%	4.2% 0%	-	-	3.4%	32.8%	63.8% 0	%	-	-	33.3% 2	21.4%	45.3% (0%	-	_	
% Total	15.6%	4.8%	2.6% 0)% 2 3	3.0%	-	3.2%	8.9%	0.5% 0%	12.6%	-	0.7%	6.7%	13.0% 0	% 20	0.4%	-	14.6%	9.4%	19.9% (0% 4	4.0%	-	
Motorcycles	0	0	0	0	0	-	1	1	0 0	2	-	0	0	0	0	0	-	0	0	0	0	0	-	2
% Motorcycles	0%	0%	0% 0)%	0%	-	2.8%	1.0%	0% 0%	1.4%	-	0%	0%	0% 0	%	0%	-	0%	0%	0% (0%	0%	-	0.2%
Lights	152	53	29	0	234	-	34	96	6 0	136	-	7	75	144	0	226	-	164	100	198	0	462	-	1058
% Lights	85.9%	98.1%	96.7% 0	% 89	9.7%	-	94.4% 9	95.0%	100% 0%	95.1%	-	87.5%	98.7%	97.3% 0	% 9 :	7.4%	-	98.8% 9	3.5%	87.6% (0% 9	2.6%	-	93.2%
Single-Unit Trucks	1	1	1	0	3	-	1	1	0 0	2	-	0	1	1	0	2	-	1	2	1	0	4	-	11
% Single-Unit Trucks	0.6%	1.9%	3.3% 0)% :	1.1%	-	2.8%	1.0%	0% 0%	1.4%	-	0%	1.3%	0.7% 0	% (0.9%	-	0.6%	1.9%	0.4% (0%	0.8%	-	1.0%
Articulated Trucks	0	0	0	0	0	-	0	0	0 0	0	-	0	0	0	0	0	-	0	0	1	0	1	-	1
% Articulated Trucks	0%	0%	0% 0)%	0%	-	0%	0%	0% 0%	0%	-	0%	0%	0% 0	%	0%	-	0%	0%	0.4% (0%	0.2%	-	0.1%
Buses	19	0	0	0	19	-	0	0	0 0	0	-	0	0	1	0	1	-	1	0	18	0	19	-	39
% Buses	10.7%	0%	0% 0)% :	7.3%	-	0%	0%	0% 0%	0%	-	0%	0%	0.7% 0	% (0.4%	-	0.6%	0%	8.0% (3.8%	-	3.4%
Bicycles on Road	5	0	0	0	5	-	0	3	0 0	3	-	1	0	2	0	3	-	0	5	8	0	13	-	24
% Bicycles on Road	2.8%	0%	0% 0)% :	1.9%	-	0%	3.0%	0% 0%	2.1%	-	12.5%	0%	1.4% 0	% :	1.3%	-	0%	4.7%	3.5% (0%	2.6%	-	2.1%
Pedestrians	-	-	-	-	-	72	-	-		-	30	-	-	-	-	-	25	-	-	-	-	-	7	
% Pedestrians	-	-	-	-	- 98	3.6%	-	-		-	96.8%	-	-	-	-	- 1	100%	-	-	-	-	- 10	00%	
Bicycles on Crosswalk	-	-	-	-	-	1	-	-			1	-	-	-	-	-	0	-	-	-	-	-	0	
% Bicycles on Crosswalk	-	_	_	-	- 1	.4%	-	_		_	3.2%	-	_	_	-	_	0%	_	_	_	-	_	0%	
o Dicycles on CrossWdik				11 1			D' L				J.4 /0						0 / 0						J /U	

^{*}Pedestrians and Bicycles on Crosswalk. L: Left, R: Right, T: Thru, U: U-Turn

Arbutus Road And Telegraph Bay Road -Februa... - TMC

Tue Feb 28, 2023

Full Length (7:30 AM-9:30 AM, 2 PM-6 PM) All Classes (Motorcycles, Lights, Single-Unit Trucks, Articulated Trucks, Buses, Pedestrians, Bicycles on Road, Bicycles on Crosswalk) All Movements

ID: 1045634, Location: 48.460679, -123.284941,

Site Code: TIN000242

[W] Telegraph Bay Rd

Total: 925

Out: 426

In: 499

226

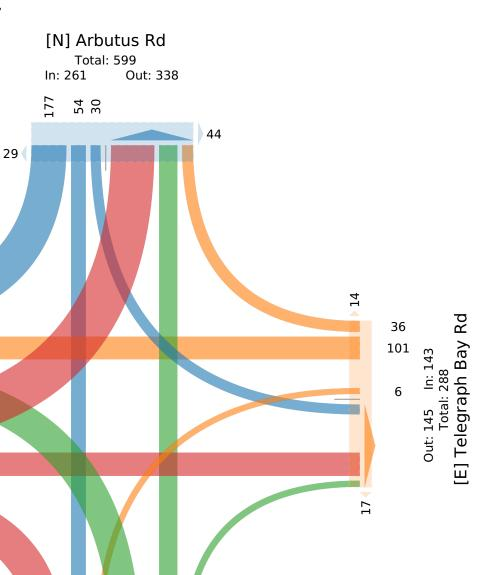
107

166



McElhanney

Provided by: McElhanney Kamloops 710 Laval Crescent, Kamloops, BC, V2C5P3, CA



13

76

Out: 226 In: 232 Total: 458 [S] Arbutus Rd

148

12 <

Arbutus Road And Telegraph Bay Road - Februa... -TMC

Tue Feb 28, 2023 AM Peak (8:15 AM - 9:15 AM) All Classes (Motorcycles, Lights, Single-Unit Trucks, Articulated Trucks, Buses, Pedestrians, Bicycles on Road, Bicycles on Crosswalk) All Movements

ID: 1045634, Location: 48.460679, -123.284941, Site

Code: TIN000242



McElhanney

Provided by: McElhanney Kamloops 710 Laval Crescent, Kamloops, BC, V2C5P3, CA

Leg	Arbutus	s Rd					Telegra	ıph Bay	Rd				Arb	utus Rd					Telegra	ph Bay	Rd				
Direction	Southb	ound					Westbo	und					Nor	thbound					Eastbou	ınd					
Time	R	T	L	U	App	Ped*	R	T	L	U	App 1	Ped*	R	T	L	U	App	Ped*	R	T	L	U	App	Ped*	Int
2023-02-28 8:15AM	5	1	0	0	6	1	1	4	0	0	5	0	0	7	3	0	10	1	2	2	10	0	14	2	3
8:30AM	4	4	3	0	11	3	3	3	1	0	7	0	0	7	4	0	11	0	5	7	7	0	19	0	4
8:45AM	4	2	1	0	7	1	3	3	0	0	6	0	0	1	6	0	7	0	4	3	10	0	17	0	3
9:00AM	5	4	1	0	10	0	2	1	0	0	3	0	0	2	5	0	7	0	5	3	4	0	12	0	3
Total	18	11	5	0	34	5	9	11	1	0	21	0	0	17	18	0	35	1	16	15	31	0	62	2	15
% Approach	52.9%	32.4%	14.7%	0%	-	-	42.9%	52.4%	4.8%)%	-	-	0%	48.6% 5	51.4%	0%	-	-	25.8%	24.2%	50.0%	0%	-	-	
% Total	11.8%	7.2%	3.3%	0% 2	22.4%	-	5.9%	7.2%	0.7%)% 1	13.8%	-	0%	11.2% 1	1.8%	0% 2	23.0%	-	10.5%	9.9%	20.4%	0% 4	10.8%	-	
PHF	0.900	0.688	0.417	-	0.773	-	0.750	0.688	0.250	-	0.750	-	-	0.607	0.750	-	0.795	-	0.800	0.536	0.775	- (0.816	-	0.79
Motorcycles	0	0	0	0	0	-	0	0	0	0	0	-	0	0	0	0	0	-	0	0	0	0	0	-	
% Motorcycles	0%	0%	0%	0%	0%	-	0%	0%	0%)%	0%	-	0%	0%	0% (0%	0%	-	0%	0%	0%	0%	0%	-	0
Lights	16	11	4	0	31	-	9	10	1	0	20	-	0	16	18	0	34	-	15	15	29	0	59	-	14
% Lights	88.9%	100%	80.0%	0% 9	91.2%	-	100%	90.9%	100%)% 9	95.2%	-	0%	94.1%	100%	0% 9	97.1%	-	93.8%	100%	93.5%	0% 9	5.2%	-	94.7
Single-Unit Trucks	0	0	1	0	1	-	0	1	0	0	1	-	0	1	0	0	1	-	1	0	0	0	1	-	
% Single-Unit Trucks	0%	0%	20.0%	0%	2.9%	-	0%	9.1%	0%)%	4.8%	-	0%	5.9%	0% (0%	2.9%	-	6.3%	0%	0%	0%	1.6%	-	2.6
Articulated Trucks	0	0	0	0	0	-	0	0	0	0	0	-	0	0	0	0	0	-	0	0	0	0	0	-	
% Articulated Trucks	0%	0%	0%	0%	0%	-	0%	0%	0%)%	0%	-	0%	0%	0% (0%	0%	-	0%	0%	0%	0%	0%	-	00
Buses	2	0	0	0	2	-	0	0	0	0	0	-	0	0	0	0	0	-	0	0	2	0	2	-	
% Buses	11.1%	0%	0%	0%	5.9%	-	0%	0%	0%)%	0%	-	0%	0%	0% (0%	0%	-	0%	0%	6.5%	0%	3.2%	-	2.69
Bicycles on Road	0	0	0	0	0	-	0	0	0	0	0	-	0	0	0	0	0	-	0	0	0	0	0	-	
% Bicycles on Road	0%	0%	0%	0%	0%	-	0%	0%	0%)%	0%	-	0%	0%	0% (0%	0%	-	0%	0%	0%	0%	0%	-	09
Pedestrians	-	-	-	-	-	5	-	-	-	-	-	0	-	-	-	-	-	1	-	-	-	-	-	2	
% Pedestrians	-	-	-	-	-	100%	-	-	-	-	-	-	-	-	-	-	-	100%	-	-	-	-	- 1	100%	
Bicycles on Crosswalk	-	-	-	-	-	0	-	-	-	-	-	0	-	-	-	-	-	0	-	-	-	-	-	0	
% Bicycles on Crosswalk	-	-	-	-	-	0%	-	-	-	-	-	-	-	-	-	-	-	0%	-	-	-	-	-	0%	

^{*}Pedestrians and Bicycles on Crosswalk. L: Left, R: Right, T: Thru, U: U-Turn

Arbutus Road And Telegraph Bay Road -

Februa... - TMC

Tue Feb 28, 2023 AM Peak (8:15 AM - 9:15 AM) All Classes (Motorcycles, Lights, Single-Unit Trucks, Articulated Trucks, Buses, Pedestrians, Bicycles on Road, Bicycles on Crosswalk)

All Movements

ID: 1045634, Location: 48.460679, -123.284941,

Site Code: TIN000242



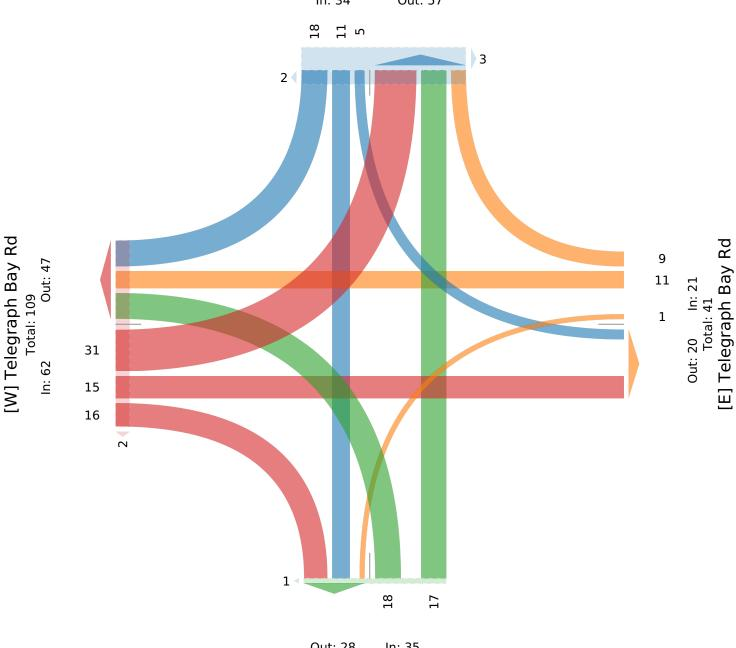
McElhanney

Provided by: McElhanney Kamloops 710 Laval Crescent, Kamloops, BC, V2C5P3, CA



Total: 91





Out: 28 In: 35 Total: 63 [S] Arbutus Rd

Arbutus Road And Telegraph Bay Road - Februa... - TMC

Tue Feb 28, 2023

PM Peak (2 PM - 3 PM) - Overall Peak Hour All Classes (Motorcycles, Lights, Single-Unit Trucks, Articulated Trucks, Buses, Pedestrians, Bicycles on Road,

Bicycles on Crosswalk)

All Movements

ID: 1045634, Location: 48.460679, -123.284941, Site Code:

TIN000242



McElhanney

Provided by: McElhanney Kamloops 710 Laval Crescent, Kamloops, BC, V2C5P3, CA

Leg	Arbutus						Telegra	ph Bay	Rd				Arbuti	ıs Rd					Telegra	aph Bay	Rd			П	
Direction	Southbo	ound					Westbo	und					Northl	oound					Eastbou	und					
Time	R	T	L	U	App	Ped*	R	T	L	U	App	Ped*	R	T	L	U	App	Ped*	R	T	L	U	App P	ed*	Int
2023-02-28 2:00PM	6	4	3	0	13	2	0	11	0	0	11	0	1	8	8	0	17	1	9	8	9	0	26	0	67
2:15PM	11	1	2	0	14	0	1	1	1	0	3	0	0	4	7	0	11	0	7	6	11	0	24	0	52
2:30PM	4	1	1	0	6	3	1	7	3	0	11	2	1	4	9	0	14	1	10	6	12	0	28	0	59
2:45PM	9	1	2	0	12	4	1	8	0	0	9	1	1	3	10	0	14	0	15	4	12	0	31	0	66
Total	30	7	8	0	45	9	3	27	4	0	34	3	3	19	34	0	56	2	41	24	44	0	109	0	244
% Approach	66.7%	15.6%	17.8%	0%	-	-	8.8%	79.4%	11.8% ()%	-	-	5.4%	33.9%	60.7%	0%	-	-	37.6%	22.0%	40.4%	ე%	-	-	_
% Total	12.3%	2.9%	3.3%	0% 1	18.4%	-	1.2%	11.1%	1.6% ()% 1	13.9%	-	1.2%	7.8%	13.9%	0% 2	23.0%	-	16.8%	9.8%	18.0%	ე% 4	4.7%	-	
PHF	0.750	0.438	0.667	-	0.808	-	0.750	0.625	0.333	-	0.800	-	0.750	0.594	0.850	-	0.824	-	0.683	0.786	0.917	- 1	0.863	-	0.898
Motorcycles	0	0	0	0	0	-	1	1	0	0	2	-	0	0	0	0	0	-	0	0	0	0	0	-	2
% Motorcycles	0%	0%	0%	0%	0%	-	33.3%	3.7%	0% ()%	5.9%	-	0%	0%	0%	0%	0%	-	0%	0%	0%	ე%	0%	-	0.8%
Lights	22	7	8	0	37	-	2	24	4	0	30	-	3	19	34	0	56	-	41	22	39	0	102	-	225
% Lights	73.3%	100%	100%	0% 8	32.2%	-	66.7%	88.9%	100% ()% {	38.2%	-	100%	100%	100%	0%	100%	-	100%	91.7%	88.6%	ე% 9	3.6%	-	92.2%
Single-Unit Trucks	0	0	0	0	0	-	0	0	0	0	0	-	0	0	0	0	0	-	0	0	1	0	1	-	1
% Single-Unit Trucks	0%	0%	0%	0%	0%	-	0%	0%	0% ()%	0%	-	0%	0%	0%	0%	0%	-	0%	0%	2.3%	ე%	0.9%	-	0.4%
Articulated Trucks	0	0	0	0	0	-	0	0	0	0	0	-	0	0	0	0	0	-	0	0	1	0	1	-	1
% Articulated Trucks	0%	0%	0%	0%	0%	-	0%	0%	0% ()%	0%	-	0%	0%	0%	0%	0%	-	0%	0%	2.3%	ე%	0.9%	-	0.4%
Buses	5	0	0	0	5	-	0	0	0	0	0	-	0	0	0	0	0	-	0	0	3	0	3	-	8
% Buses	16.7%	0%	0%	0% 1	1.1%	-	0%	0%	0% ()%	0%	-	0%	0%	0%	0%	0%	-	0%	0%	6.8%	ე%	2.8%	-	3.3%
Bicycles on Road	3	0	0	0	3	-	0	2	0	0	2	-	0	0	0	0	0	-	0	2	0	0	2	-	7
% Bicycles on Road	10.0%	0%	0%	0%	6.7%	-	0%	7.4%	0% ()%	5.9%	-	0%	0%	0%	0%	0%	-	0%	8.3%	0%	ე%	1.8%	-	2.9%
Pedestrians	-	-	-	-	-	9	-	-	-	-	-	3	-	-	-	-	-	2	-	-	-	-	-	0	
% Pedestrians	-	-	-	-	-	100%	-	-	-	-	-	100%	-	-	-	-	-	100%	-	-	-	-	-	-	
Bicycles on Crosswalk	-	-	-	-	-	0	-	-	-	-	-	0	-	-	-	-	-	0	-	-	-	-	-	0	
% Bicycles on Crosswalk	-	-	-	-	-	0%	-	-	-	-	-	0%	-	-	-	-	-	0%	-	-	-	-	-	-	

^{*}Pedestrians and Bicycles on Crosswalk. L: Left, R: Right, T: Thru, U: U-Turn

Arbutus Road And Telegraph Bay Road -

Februa... - TMC

Tue Feb 28, 2023

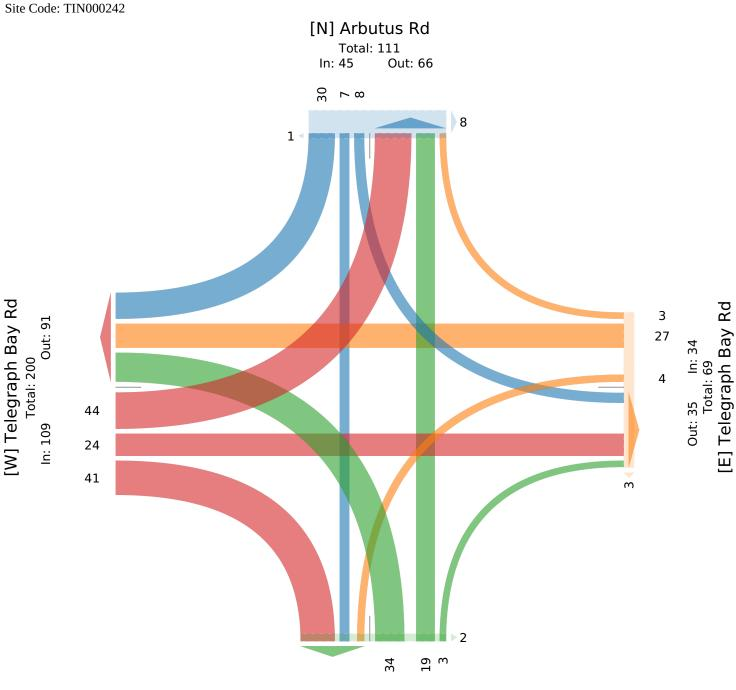
PM Peak (2 PM - 3 PM) - Overall Peak Hour All Classes (Motorcycles, Lights, Single-Unit Trucks, Articulated Trucks, Buses, Pedestrians, Bicycles on Road, Bicycles on Crosswalk) All Movements

ID: 1045634, Location: 48.460679, -123.284941,



McElhanney

Provided by: McElhanney Kamloops 710 Laval Crescent, Kamloops, BC, V2C5P3, CA



Out: 52

Total: 108 [S] Arbutus Rd

In: 56